

0

JULY

SEPT

AUG

NOV

OCT

DEC

JAN


FEB

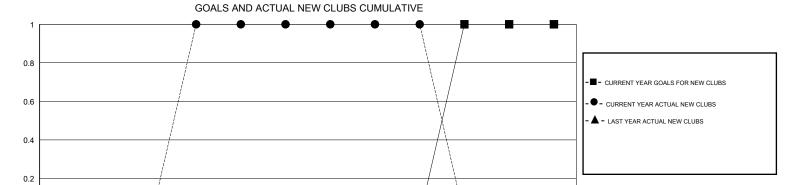
MONTHLY MEMBERSHIP PROGRESS REPORT

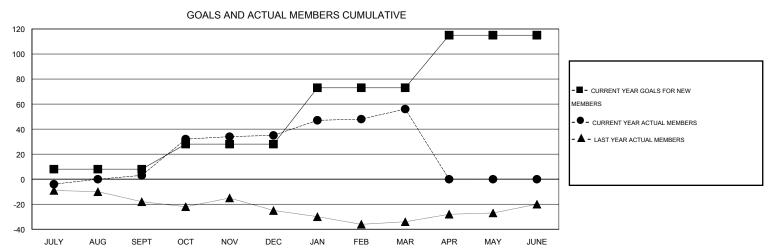
District 13 B

Results as of: 3/31/2015









MAR

APR

JUNE

MAY

DROPPED CLUBS: 0 DROPPED MEMBERS		42 CLUBS OF 56 ADDED 1 OR MORE NEW MEMBERS	GENDER DISTRIBL MALE FEMALE	1,483 (76.84%) 447 (23.16%)	
DECEASED CLUB CANCELLED OTHER TOTAL	9 0 68 77	CLICK HERE FOR HEALTH ASSESSMENT DATA	FAMILY UNIT MEMBERS HEAD OF HOUSEHOLD NON-HEAD OF HOUSEHOL	D	376 184 192